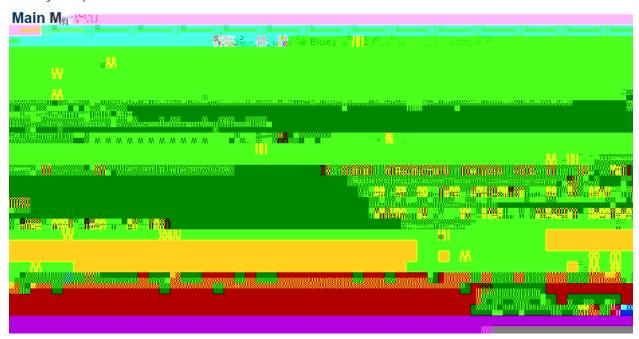

Blue & Gold Graduation Application

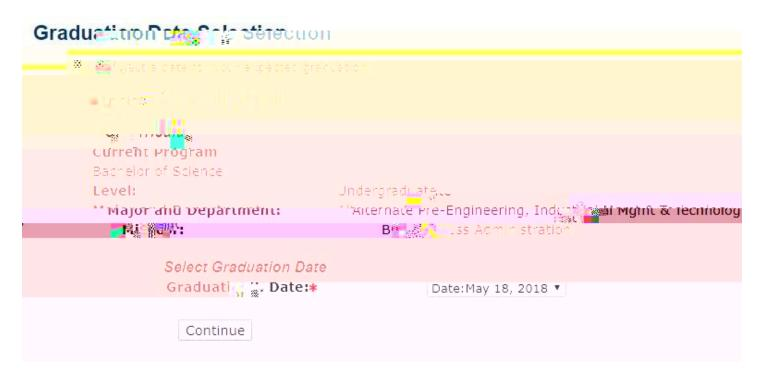
Once you open the main menu, click on Student & Financial Aid and choose Student Records.







Under Student Records, click Apply to Graduate,

Select Graduation Date. Choose yes or no based on if you plan to attend the graduation ceremony. Click continue to move forward to the Diploma Mailing Address.







Fill in you mailing address as you wish. Click continue and submit the application.

